

## WED164 WCS 9kg W1 front-loader washing machine with Miele@home and 9 kg load size for smart performance.



- Tested for 20 years of perfect laundry care
- Save energy in the best energy efficiency class (A)
- Miele@home clever networking opens up new possibilities\*
- Exclusive CapDosing range for different textiles and stains
- Our honeycomb drum ensures that laundry stays in perfect condition

Additional digital offer from Miele & Cie. KG. All smart applications are made possible with the Miele@home system. The range of functions can vary depending on the model and the country.



EAN: 4002516619444 / Material number: 12149030 / Old Material Number: 11ED1641GB

Construction type	
Construction type	
Suitable for stacking	-
Side-by-side	•
Slot-in	
Can be built-under	
Door hinge	right
Model	
Product brand	W1 Chrome Edition
Front-loader	•
Spinning	
Max. spin speed	1400
Rinse hold	•
Without spin function	•
Design	
Appliance colour	Lotus white
Control panel colour	Lotus white
Door design	Graphite grey PearlFinish
Rotary selector colour	Lotus White
Control panel version	
•	Straight
Control type	Rotary control
Display	DirectSensor white,
Cleaning payformana	7 segment
Cleaning performance	
CapDosing portioned dispensing	•
Gentle laundry care	
Honeycomb drum	
Load in kg	9.0
User convenience	
Networking with Miele@home	•
Delay start up to 24 hours	•
Time left display	•
AutoClean detergent drawer	•
AddLoad	•
Efficiency and sustainability	
Energy efficiency class (A-G)	A
Weighted energy consumption per 100 operating cycles for the wash cycle in kWh	49
Weighted water consumption per cycle in I	49
Spin efficiency class	B
Acoustic airborne noise emission class (spin cycle)	A
Sound emissions during spin cycle in dB(A) re 1 pW	70
Duration of the "ECO 40–60" programme at nominal	209
Power rating in off mode in W	0.30
•	
Power rating in networked standby in W	0.60
Low temperature wash "Cold" and "20 °C"	•
Automatic load control	•
Flow meter	•
Foam sensing	•
ProfiEco motor	•



## WED164 WCS 9kg W1 front-loader washing machine with Miele@home and 9 kg load size for smart performance.

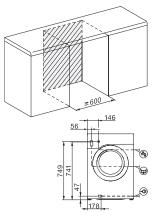


EAN: 4002516619444 / Material number: 12149030 / Old Material Number: 11ED1641GB

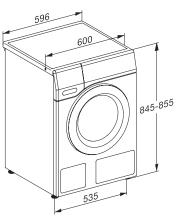
Wash programmes	
Cottons (coloureds)	•
Minimum iron	•
Delicates	•
Shirts	-
Woollens (hand-washable)	•
Express 20	-
Dark garments / Denim	•
Outerwear	•
	- <del>•</del>
Proofing  Durin (Onin	-
Drain / Spin	
ECO 40-60	•
Washing extras	
Short	
Pre-wash	
Water plus	
Additional rinse cycle	
Pre-ironing with steam	
Buzzer	•
Quality	
Counterweights made of cast iron	•
Safety	
Water protection system	Watercontrol-System
Safety lock	<u>•</u>
PIN-Code	•
Technical data	
Dimensions in mm (width)	596
Dimensions in mm (height)	850
Dimensions in mm (depth)	636
Appliance depth in mm with opened door	1054
Appliance depth excluding door (for building-under) in mm	600
Weight in kg	85
Total rated load in kW	2.10-2.40
Voltage in V	220-240
Fuse rating in A	13
Frequency in Hz	50
Length of supply lead in m	2

## Míele

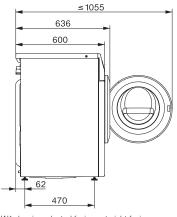
## WED164 WCS 9kg W1 front-loader washing machine with Miele@home and 9 kg load size for smart performance.



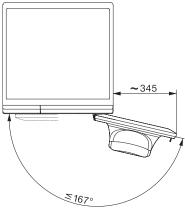
W1 installation drawing, slanted facia or straight facia, measures in mm



W1 drawing, slanted facia or straight facia, measures in



W1 drawing, slanted facia or straight facia, measures in mm



W1 drawing, slanted facia or straight facia, measures in mm